### **LED Neon Striplight – model SC-2835-08-TT1512S-WW-24-160-8-XXM**



# Mat black colored LED Neon Striplight

**Important:** read this information before installation.


- Patent design
- Patent manufacturing process
- Top-emitting Neon Striplight
- Soft light with no visible dot from the light
- More Uniform luminescence.
- Perfect match to WoodUpp panel
- The mat black housing turns invisible when glowing
- Soft-touch silicone sprayed with hand feeling oil
- Available in 2400mm
- Instantly invisible when not energized, does not ruin the beauty of the panel during daytime

### **Applications**

- Suitable for all WoodUpp panels
- Accessories are needed for installation in foil panels

#### **Technical Parameters**

Model	Wave length &	Luminous	Efficiency	CRI	LED	LED	Rated	DC	Max.	Min.	PCB	IP	Beam
	CCT Range	flux	(lm/w)		type	qty.	watt	voltage	length	length	width		angle
	(for LED only)	(lm/pcs)				(LED`s	(W/m)	(v)	(mm/pcs)	(mm)	(mm)		(degree)
						per							
						meter)							
SC-2835-08-													
TT1512S-WW-	2800-3200K	154-230	8-12	90	2835	160	8	24	2.400	49,69	8	40	113
24-160-8-2.4M													





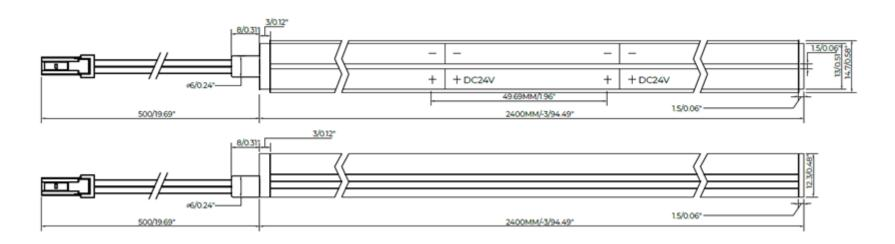




## **LED Neon Striplight – model SC-2835-08-TT1512S-WW-24-160-8-XXM**



#### **Dimensions**

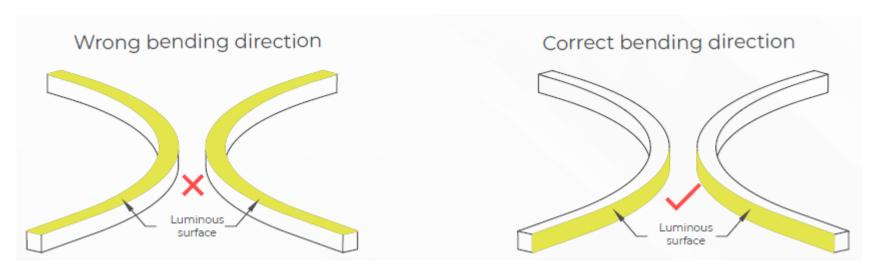


### Bending direction



## LED Neon Striplight - model SC-2835-08-TT1512S-WW-24-160-8-XXM





#### Caveat:

- It is important to handle the striplight carefully even if the striplight is soft and possible to bend the wrong way of bending the striplight will influence the lighting.
- Do not pull the striplight at the cable as this might influence the lighting
- When installing the striplight push the striplight gently into the panel do not use any tool to install the striplight.
- If you want to clean your LED strip, only use damp, lint-free cloth.